





Colonial Series

The Colonial is a sophisticated take on a standard gable roof shelter, with an all-aluminum design, making it perfect for coastal regions. In addition, the gable fill makes this shelter particular attractive both as a standalone shelter and attached to the façade of building.

Sizes: Ranging from 12-22' wide and 20-40' long.

Roof Pitch: Standard 3/12.

Structure: Pre-fabricated, powder coated Aluminum components.

Frame: Tubular Aluminum. Standard Roof System:

24" Aluminum "W" Panel with Extruded Aluminum Gutters.

Optional Roof System:

8" Aluminum Roll Formed Flat Panel with Extruded Aluminum Gutters.

3" thick Insulated Aluminum Faced Panel with Edge Trim.

Add-On Accessories: Aluminum Gable Fill kit is included.

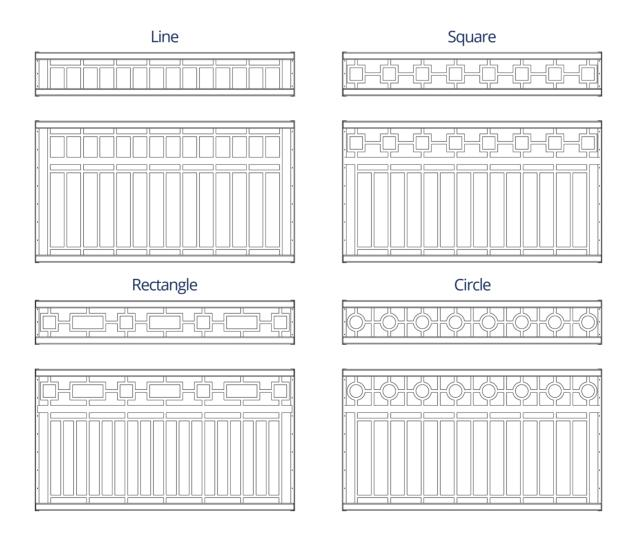






Railing Options

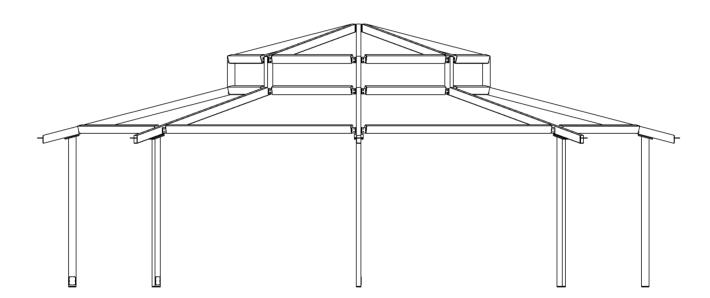
Railings are a great way to add a unique touch to your structure and can be incorporated into most designs. There are several standard designs available, inspired by common architectural styles, and customized designs are available to suit your project's needs. Top Railings are 12" tall, Bottom Railings are 42" tall, made from 3/16" thick steel.



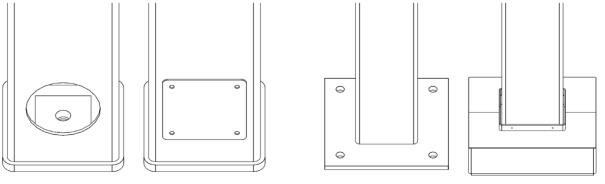


Frame & Post Style

Americana Shelters feature American-made steel tubular frames, pre-drilled for easy bolt-together assembly, and detailed instructions that reduce installation costs. Fasteners are zinc-plated, galvanized, or stainless steel to prevent rust and stains.



Standard Post Base Plate Connections



Internal Anchor Bolt with Cover Plate

External Anchor Bolts with Optional Cover



Roof Panel Colors & Options

We take great pride in producing a majority of our roof panel options in-house, which gives us complete control over the quality and production schedule. By doing so, we are able to provide our customers with top-notch products while also passing on cost savings

24" Aluminum Structural "W" Panel

Features:

Structural roof panel designed to limit the amount rafters & purlins per structure.

Best overall value when comparing cost & strength.

Gutters are included for water erosion management.

Coverage Width - 24" Minimum Slope - 1/2:12 Thickness - .038" & .024" (560 Anodized Only) Finish - Stucco Embossed Coatings - DuraCoat XT40 Ceranamel

Rib Spacing - 8" on center Rib Height - 2-1/2"

Compatible with all model shelters except for Pergola





8" Aluminum Structural Flat Panel

Features:

Flush fit for a cleaner, sleeker appearance.

Designed to deter bird roosting.

Gutters are included for water erosion management.



275 SLATE GRAY

Coverage Width - 8" Minimum Slope - 1/2:12 Thickness - .024", .032", & .040" Finish - Smooth Matte Finish Coatings - DuraCoat XT40 Ceranamel Rib Spacing - N/A Rib Height - 2-5/8'








Features:

Insulated panels for noise and temperature control.

Flush fit for a cleaner, sleeker appearance.

3" thick Insulated Aluminum Faced Panel



510 BLACK



Frame & Fabric Color Options

Our Americana Industrial Coatings division enables us to powdercoat all of our products inhouse, setting us apart from our competitors. This grants us complete authority over pricing, quality, and production times, allowing us to transfer these benefits to our customers.

Super Durable Frame Color Options



Super Durable & Anti Graffiti Frame Color Options





PO Box 1290, Salem IL 62881 1-800-851-0865, Fax: 1-618-548-2890 Sales@Americana.com www.Americana.com

