

I THAT WALL

ILE

www.AMERICANA.com

Hip Roof Shelters







Navajo Series

The Navajo shelters offer sleek, dependable coverage in any outdoor setting. Designed with simplicity in mind by our expert engineers, these shelters seamlessly integrate into a variety of projects.

Sizes: 12x12' minimum, extended sizes up to 40x60'. Roof Pitch: Standard 4/12. Optional Roof Pitch: 6/12. Structure: Four sided pre-fabricated, powder coated steel frame. Frame: Tubular Steel. Standard Roof System:

24" Aluminum "W" Panel with Extruded Aluminum Gutters.

Optional Roof System:

18" Galvalume Standing Seam Panel with Extruded Aluminum Gutters, or Edge Trim with T&G Wood. 8" Aluminum Roll Formed Flat Panel with Extruded Aluminum Gutters. Tongue & Groove Wood with Shingles.

Add-On Accessories: Cupola, double tier roof, dutch hip roof, steel railing.

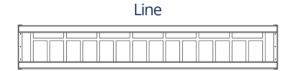


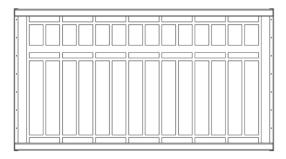




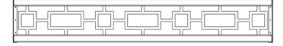
Railing Options

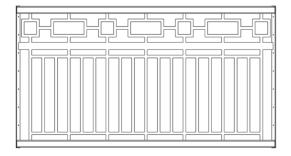
Railings are a great way to add a unique touch to your structure and can be incorporated into most designs. There are several standard designs available, inspired by common architectural styles, and customized designs are available to suit your project's needs. Top Railings are 12" tall, Bottom Railings are 42" tall, made from 3/16" thick steel.



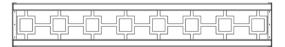


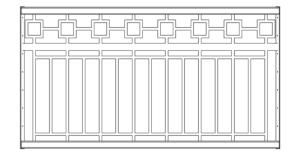
Rectangle



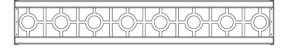


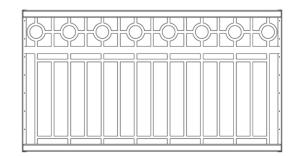
Square





Circle

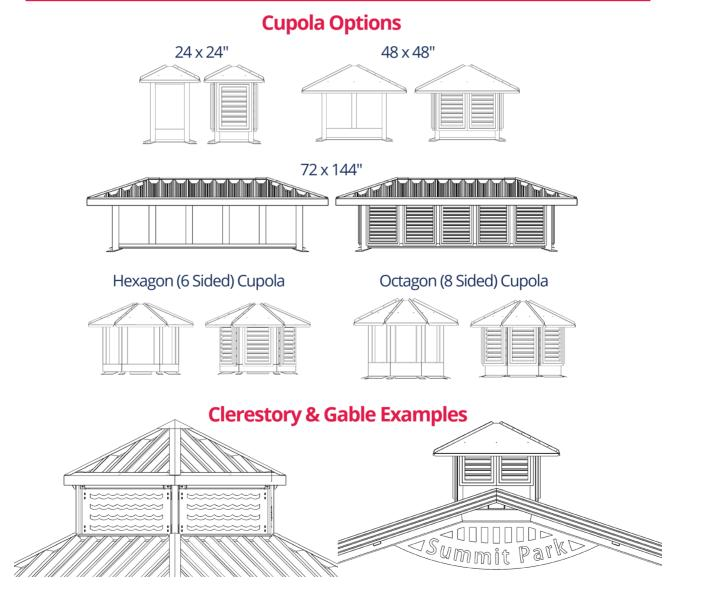






Cupola, Clerestory, & Gable Options

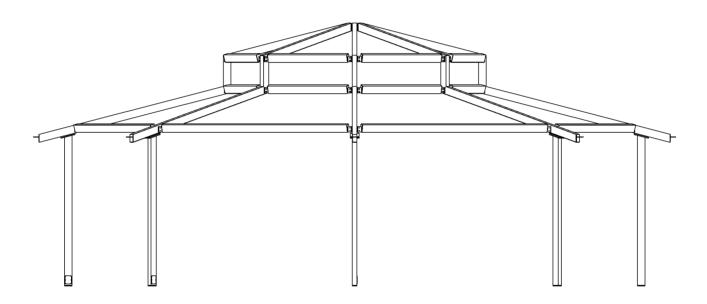
Our Cupolas, Clerestories, & Gables are designed to add natural light, ventilation, and a touch of elegance to your shelter. The Cupolas come standard with an Open design, or an optional Louvered panel. We also offer a fully customizable, laser cut panel option for the Cupolas, Clerestories, & Gables. Which is ideal for displaying logos, affiliations, or project sponsors.



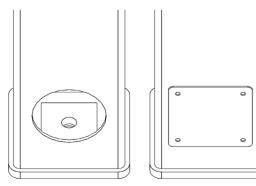


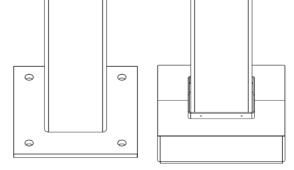
Frame & Post Style

Americana Shelters feature American-made steel tubular frames, pre-drilled for easy bolttogether assembly, and detailed instructions that reduce installation costs. Fasteners are zinc-plated, galvanized, or stainless steel to prevent rust and stains.



Standard Post Base Plate Connections





Internal Anchor Bolt with Cover Plate

External Anchor Bolts with Optional Cover



Roof Panel Colors & Options

We take great pride in producing a majority of our roof panel options in-house, which gives us complete control over the quality and production schedule. By doing so, we are able to provide our customers with top-notch products while also passing on cost savings

Coverage Width - 24'

24" Aluminum Structural "W" Panel

Features:

Structural roof panel designed to limit the amount rafters & purlins per structure.

Best overall value when comparing cost & strength.

Gutters are included for water erosion management.



Minimum Slope - 1/2:12 Thickness - .038" & .024" (560 Anodized Only) Finish - Stucco Embossed Coatings - DuraCoat XT40 Ceranamel Rib Spacing - 8" on center Rib Height - 2-1/2" Compatible with all model shelters except for Pergola

275 SLATE GRAY	285 RED	515 REGAL BLUE	520 BRONZE	540 TAN
545 TERRA COTTA	550 BONE WHITE	555 DARK GREEN	560 ANODIZED	865 LIGHT GREEN

18" Galvalume® 24 Gauge Standing Seam Panel



275 SLATE GRAY 515 REGAL BLUE 540 TAN 830 MATTE BLACK 860 COPPER PENNY 880 DARK BRONZE Each color has a wash coat on the underside, paired with an inked date stamp for manufacturer warranty verification.

8" Aluminum Structural Flat Panel

	Minimum Thickness Finish - Si Coatings Rib Spaci Rib Heigh	t - 2-5/8"	h	1eramec & Pergola
275 SLATE GRAY	510 BLACK	520 BRONZE	550 BONE WHITE	560 ANODIZED

Tongue and Groove Wood



1) Southern Yellow Pine 2) Western Cedar

Features:

Flush fit for a cleaner, sleeker appearance.

Designed to deter bird roosting.

Gutters are included for water erosion management. Edge trim is standard with tongue and groove wood substructures applications.

Features:

Flush fit for a cleaner, sleeker appearance.

Designed to deter bird roosting.

Gutters are included for water erosion management.



Frame & Fabric Color Options

Our Americana Industrial Coatings division enables us to powdercoat all of our products inhouse, setting us apart from our competitors. This grants us complete authority over pricing, quality, and production times, allowing us to transfer these benefits to our customers.

Super Durable Frame Color Options



Super Durable & Anti Graffiti Frame Color Options





PO Box 1290, Salem IL 62881 1-800-851-0865, Fax: 1-618-548-2890 Sales@Americana.com www.Americana.com

